

INTEGRATED STEREO AMPLIFIER

E-4000

● AAVA volume control ● Power amplification stage configured as instrumentation amplifier ● Four-fold parallel push-pull configuration of power transistors driven in Class AB ● High power output of 180 watts into 8 ohms / 260 watts into 4 ohms ● High damping factor of 800 ● Strong power supply with massive high-efficiency toroidal transformer and high-voltage, large filtering capacitors ● Protection circuitry using MOS-FET switches






An integrated amplifier crafted from separate amplifier technologies

The E-4000 integrated amplifier has emerged from separate amplifier technologies. The preamplifier section features AAVA using ANCC to allow for volume adjustments that maintain high levels of vibrancy. The power amp section employs balanced transmission utilizing the instrumentation amplifier principle to drive noise suppression to its limit. The E-4000 is equipped with a four-fold parallel push-pull configuration of power transistors driven in Class AB in the output stage to extract every last ounce of potential from the speakers and create soundscapes filled with subtlety.

Innovation – At the leading edge of technology

■ AAVA volume control circuit

Conventional preamplifiers use variable resistors to adjust volume, which causes contacts to deteriorate and create grit as well as increase noise at normal volume levels. AAVA, however, produces multiple, widely varying signals from the input signal and controls volume by changing the combination of those signals. This achieves minimum noise levels at all volume levels without any grit.

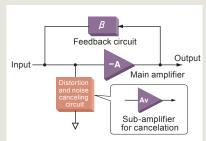


AAVA volume control board

■ Drastic reduction of distortion and noise ANCC: Accuphase Noise and distortion Cancelling Circuit

The E-4000 uses ANCC topology for the I-V converter amplifier. This innovative topology adds a sub-amplifier for effectively canceling noise in the main amplifier circuit. The use of low-noise technology in the sub-amplifier (noise density: 1.5 nV / \day{Hz}) further enhances

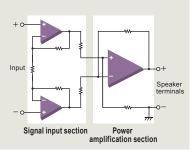
the benefits of ANCC. By incorporating ANCC in the I-V converter amplifier and the balanced amplifier of the AAVA section, a further drastic reduction in noise is achieved, especially at low to medium volume level positions.



Block diagram of ANCC

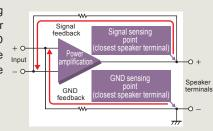
■ Instrumentation amplifier

With balanced circuits in the signal input section, the amplification stage is comprised entirely of an instrumentation amplifier principle that equalizes input impedance on the + and – sides, for excellent external noise suppression, and providing optimal circuitry for this high-end audio amplifier.



■ Balanced remote sensing

Balanced remote sensing improves damping factor by feeding back the GND at the same time as the signal is output from the speaker terminals.



Sound quality - Simply aiming for the best

■ Robust power amplification stage


The power amplification stage on both the left and right sides is equipped with a large heat sink and employs four-fold parallel push-pull power transistors driven in Class AB to provide rated, high-power output of 180 watts into 8 ohms and 260 watts into 4 ohms.


■ High damping factor brings out the full potential of the loudspeakers

The damping factor represents the amplifier's ability to drive the speakers. A damping factor of 800 (guaranteed) extracts the maximum potential from the loudspeakers.

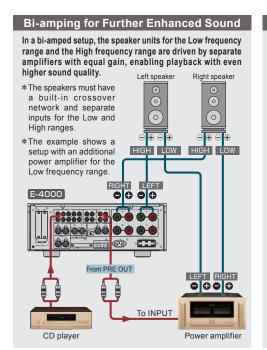
■ Power supply circuitry designed for optimum stability


A strong power supply featuring a massive toroidal transformer and two high-voltage, large filtering capacitors (40,000 μ F/80 V) offers a stable power supply at all times.

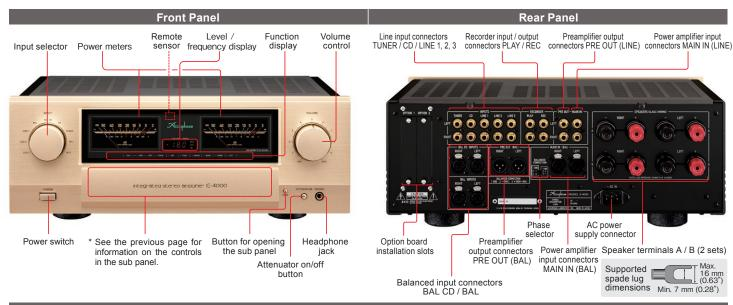












$E extsf{-}4000$ Guaranteed Specifications

Datad Outsut		4-ohm load *	20	20 M / ob	
Rated Output (20 to 20,000 Hz, 0.05%)	Both channels driven		260 W / ch		
, , , ,		8-ohm load 18		SU VV / CII	
Total Harmonic Distortion (20 to 20,000 Hz)	Both channels driven	4 to 16-ohm load		0.05%	
Intermodulation Distortion	0.01%				
Frequency Response	At rated output	INPUT (BALANCED / LINE) 20	to 20,000	Hz (0, -0.5 dB)	
		MAIN IN (BALANCED / LINE) 20	to 20,000	Hz (0, -0.2 dB)	
	At 1 W output	MAIN IN (BALANCED / LINE) 3 to	150,000	Hz (0, -3.0 dB)	
Damping Factor	800				
	At rated output	INPUT (BALANCED / LINE)		190 mV	
Input Sensitivity		MAIN IN (BALANCED	/ LINE)	1.51 V	
	EIA	INPUT (BALANCED / LINE)		14.2 mV	
	(at 1 W output)	MAIN IN (BALANCED / LINE)		113 mV	
Input Impedance	INPUT (BALANCED)			40 kilohms	
	INPUT (LINE)			20 kilohms	
	MAIN IN (BALANCED)			40 kilohms	
	MAIN IN (LINE)			20 kilohms	
Max. Input Voltage	INPUT (BALANCED / LINE)			5.0 V	
Output Voltage	At rated output	PRE OUTPUT (BALANCED / LINE)		1.51 V	
Output Impedance	At rated output	PRE OUTPUT (BALANCED / LINE)		50 ohms	
Gain	INPUT (BALANCED / LINE) → PRE OUTPUT (BALANCED / LINE)			18 dB	
	MAIN IN (BALANCED / LINE) → SPEAKER OUTPUT			28 dB	

_	one Controls	Turnover frequency	Bass: 300 Hz	±10 dB	
ione Controls		and adjustment range	Treble: 3 kHz	±10 dB	
Loudness Compensator		+6 dB (100 Hz)			
Attenuator		–20 dB			
S/N Ratio	At rated output (Input shorted, A weighting)	INPUT (BALANCED) 102 dB		102 dB	
		INPUT (LINE)		109 dB	
		MAIN IN (BALANCED / LINE)		125 dB	
	EIA	INPUT (BALANCED / LINE)		97 dB	
		MAIN IN (BALANCED / LINE)		101 dB	
Power Meters		Logarithmic type peak level display of output in dB or %			
Stereo Headphones		Compatible impedance		8 ohms or higher	
Power Requirements		120 V, 220 V, 230 V AC (voltage as indicated on rear panel)			
		50 / 60 Hz			
		Idle		54 W	
-	Power	In accordance with IEC 62368-1		248 W	
Consumption		Stand-by		0.3 W	
	Maximum dimensions	Width 465 mm (18.3") × Height 181 mm (7.1") × Depth 428 mm (16.9")			
Maria		Net	24.4 kg (53.8 lbs)		
	Mass	In shipping carton	31 kg (69 lbs)		

Supplied accessories AC power cord Remote Commander RC-250

- This product is available in versions for 120/220/230 V AC. Make sure that the voltage shown on the rear panel matches the AC line voltage in your area.
- The 230 V version has an Eco Mode that switches power off after 120 minutes of inactivity.

 The shape of the plug of the supplied AC power cord depends on the voltage rating and destination country.



^{*:} Limited to music signals